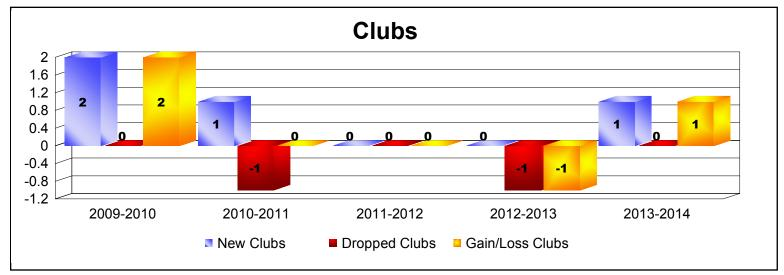
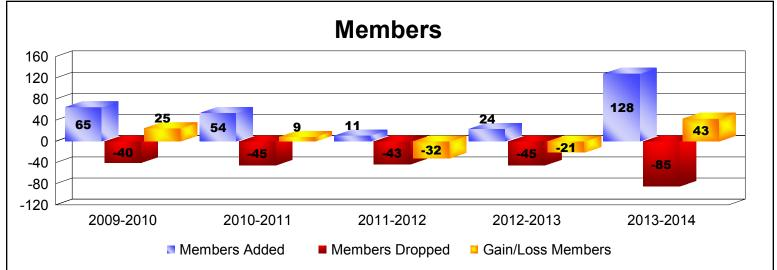
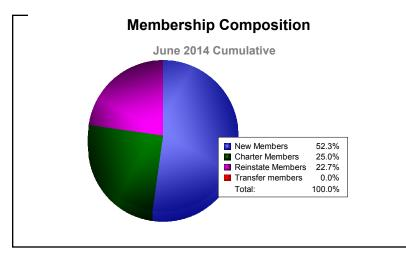
District 131

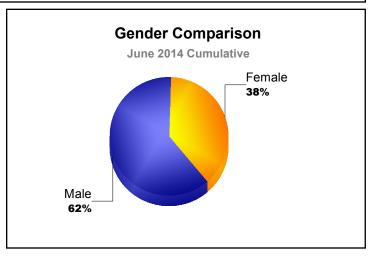
As of June 2014 Cumulative

Year	New Clubs	Dropped Clubs	Gain/ Loss Clubs	New Members	Charter Members	Reinstate Members	Transfer Members	Total Member Added	Total Members Dropped	Gain/ Loss Members
2009-2010	2	0	2	24	41	0	0	65	-40	25
2010-2011	1	-1	0	33	20	1	0	54	-45	9
2011-2012	0	0	0	11	0	0	0	11	-43	-32
2012-2013	0	-1	-1	24	0	0	0	24	-45	-21
2013-2014	1	0	1	67	32	29	0	128	-85	43
Average	1	0	0	32	19	6	0	56	-52	5









MBR0065 Page 1 of 1 9/2/2014 12:31:50PM